

E9W554		-	-
base number	Color	Finish	Lens

1.To build a product code in our configurator select the specify button on the base model # product page

2. To build a manual product code on this datasheet choose from the options listed below in blue font and add the suffix to the base model #

GENERAL

Series: Mini Corniche	
Brand: Platek	
Division: Exterior	
Mounting Type: Surface	
Mounting Location: Wall	
Subcategory: Wallwash	

Dranar racer
Division: Exterior
Mounting Type: Surface
Mounting Location: Wall
Subcategory: Wallwash
PHYSICAL
Shape: Rectangle
Length (mm): 900
Length (in): 35 $\frac{7}{16}$
Width (mm): 32
Width (in): 1 1/4
Height (mm): 32
Height (in): 1 1/4
Extension (mm): 55
Extension (in): $2\frac{3}{16}$
Light Distribution: Adjustable / Direct
Weight (kg): 2.2
Weight (lbs): 4.8
Screws: A4 stainless steel
Diffuser: Clear tempered glass
Gasket: Gore-Tex valve to prevent condensation inside the fitting.
Fixture Finish: BLK / WHI / GRY / COR / ANT / BRZ
Fixture Material: Extruded Aluminum
ELECTRICAL
Lamp Type: LED

ELECTRICAL
Lamp Type: LED
Input Wattage (W): 29 / 15.5 (Dif.)
Total Output Wattage (W): 27 / 15 (Dif.)
Driver Included: No
Driver Location: Remote
Driver Type: Constant Voltage - 120 / 277Vac
Driver Class: Class 2
Input Voltage (V): 120 - 277
Output Voltage (V): 24
Upon Request: (Not included - see components [IP65 or higher enclosure to be supplied by others]) 0-10Vdc dimming / Phase dimming

LED	
Number of LEDs: 27	
Color Temperature (°K): 3000 / 4000	
Max. Delivered Lumen (lm): 2260 / 2350	
Nominal Lumen (lm): 3780 / 3915	
CRI: >80 CRI	
Lamp Life (hrs): 60000	
ORTICAL	

Optic°: 13 / 26 / 40 / DIF / ELL

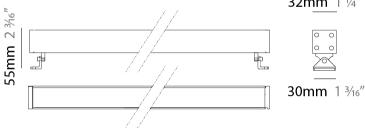
/ Non-dimming 120/277Vac

RATINGS AND CERTIFICATIONS

Certified By: Certified for North American Standards
IP rating: IP65
IK Rating: IK07
Bug Rating: B3 U1 G1

PROJECT			
TYPE			
SPECIFIER			
QUANTITY			
DATE			



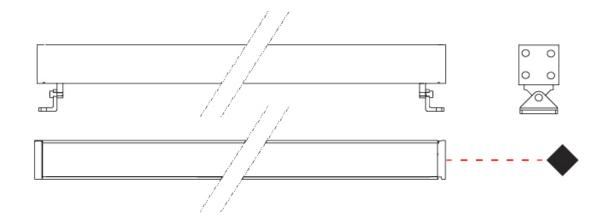






E9W554-

PROJECT	
TYPE	_
SPECIFIER	_
QUANTITY	_
DATE	_







EO	w	61	

base number

Options

Options

1.To build a product code in our configurator select the specify button on the base model # product page

2. To build a manual product code on this datasheet choose from the options listed below in blue font and add the suffix to the base model #

GENERAL

Series: Mini Corniche	
Brand: Platek	
Division: Exterior	
Mounting Type: Surface	
Mounting Location: Wall	
Subcategory: Wallwash	

Mounting Type: Surface Mounting Location: Wall Subcategory: Wallwash PHYSICAL Shape: Rectangle Length (mm): 900 Length (in): 35 ½ 6 Width (mm): 32 Width (in): 1½ Height (mm): 32 Height (in): 1½ Extension (mm): 55 Extension (in): 2¾ Extension (in): 2¾ Extension (in): 2¾ Extension (in): 2 ½ Extension (in): 2	
Subcategory: Wallwash PHYSICAL Shape: Rectangle Length (mm): 900 Length (in): 35 $\frac{7}{16}$ Width (mm): 32 Width (in): 1 $\frac{1}{4}$ Height (mm): 32 Height (in): 1 $\frac{1}{4}$ Extension (mm): 55 Extension (in): 2 $\frac{3}{16}$ Light Distribution: Adjustable / Direct Weight (kg): 2.2 Weight (lbs): 4.8 Screws: A4 stainless steel Diffuser: Clear tempered glass Gasket: Gore-Tex valve to prevent condensation inside the fitting. Fixture Finish: BLK / WHI / GRY / COR / ANT / BRZ Fixture Material: Extruded Aluminum	Mounting Type: Surface
PHYSICAL Shape: Rectangle Length (mm): 900 Length (in): 35 $\frac{7}{4}$ (s Width (mm): 32 Width (in): 1 $\frac{1}{4}$ (s) Height (in): 1 $\frac{1}{4}$ (s) Extension (mm): 55 Extension (in): 2 $\frac{3}{4}$ (s) Light Distribution: Adjustable / Direct Weight (kg): 2.2 Weight (lbs): 4.8 Screws: A4 stainless steel Diffuser: Clear tempered glass Gasket: Gore-Tex valve to prevent condensation inside the fitting. Fixture Finish: BLK / WHI / GRY / COR / ANT / BRZ Fixture Material: Extruded Aluminum	Mounting Location: Wall
Shape: Rectangle Length (mm): 900 Length (in): 35 $\frac{7}{16}$ Width (mm): 32 Width (in): 1 $\frac{1}{4}$ Height (in): 1 $\frac{1}{4}$ Extension (mm): 55 Extension (in): 2 $\frac{3}{16}$ Light Distribution: Adjustable / Direct Weight (kg): 2.2 Weight (lbs): 4.8 Screws: A4 stainless steel Diffuser: Clear tempered glass Gasket: Gore-Tex valve to prevent condensation inside the fitting. Fixture Finish: BLK / WHI / GRY / COR / ANT / BRZ Fixture Material: Extruded Aluminum	Subcategory: Wallwash
Length (mm): 900 Length (in): 35 $\frac{1}{1_{16}}$ Width (mm): 32 Width (in): 1 $\frac{1}{1_4}$ Height (in): 1 $\frac{1}{1_4}$ Extension (mm): 55 Extension (in): 2 $\frac{3}{1_{16}}$ Light Distribution: Adjustable / Direct Weight (kg): 2.2 Weight (lbs): 4.8 Screws: A4 stainless steel Diffuser: Clear tempered glass Gasket: Gore-Tex valve to prevent condensation inside the fitting. Fixture Finish: BLK / WHI / GRY / COR / ANT / BRZ Fixture Material: Extruded Aluminum	PHYSICAL
Length (in): 35 $\frac{7}{1_{16}}$ Width (mm): 32 Width (in): 1 $\frac{1}{4}$ Height (mm): 32 Height (in): 1 $\frac{1}{1_4}$ Extension (mm): 55 Extension (in): 2 $\frac{3}{1_{16}}$ Light Distribution: Adjustable / Direct Weight (kg): 2.2 Weight (lbs): 4.8 Screws: A4 stainless steel Diffuser: Clear tempered glass Gasket: Gore-Tex valve to prevent condensation inside the fitting. Fixture Finish: BLK / WHI / GRY / COR / ANT / BRZ	Shape: Rectangle
Width (mm): 32 Width (in): 1 ½ Height (mm): 32 Height (in): 1 ½ Extension (mm): 55 Extension (in): 2 ½ Ext	Length (mm): 900
Width (in): 1 ½ Height (mm): 32 Height (in): 1 ½ Extension (mm): 55 Extension (in): 2 ¾ Light Distribution: Adjustable / Direct Weight (kg): 2.2 Weight (lbs): 4.8 Screws: A4 stainless steel Diffuser: Clear tempered glass Gasket: Gore-Tex valve to prevent condensation inside the fitting. Fixture Finish: BLK / WHI / GRY / COR / ANT / BRZ Fixture Material: Extruded Aluminum	Length (in): $35\frac{7}{16}$
Height (mm): 32 Height (in): 1 ½ Extension (mm): 55 Extension (in): 2 ½ Light Distribution: Adjustable / Direct Weight (kg): 2.2 Weight (lbs): 4.8 Screws: A4 stainless steel Diffuser: Clear tempered glass Gasket: Gore-Tex valve to prevent condensation inside the fitting. Fixture Finish: BLK / WHI / GRY / COR / ANT / BRZ Fixture Material: Extruded Aluminum	Width (mm): 32
Height (in): 1 ½ Extension (mm): 55 Extension (in): 2 ½ Light Distribution: Adjustable / Direct Weight (kg): 2.2 Weight (lbs): 4.8 Screws: A4 stainless steel Diffuser: Clear tempered glass Gasket: Gore-Tex valve to prevent condensation inside the fitting. Fixture Finish: BLK / WHI / GRY / COR / ANT / BRZ Fixture Material: Extruded Aluminum	Width (in): 1 1/4
Extension (mm): 55 Extension (in): 2 ½ ₁₆ Light Distribution: Adjustable / Direct Weight (kg): 2.2 Weight (lbs): 4.8 Screws: A4 stainless steel Diffuser: Clear tempered glass Gasket: Gore-Tex valve to prevent condensation inside the fitting. Fixture Finish: BLK / WHI / GRY / COR / ANT / BRZ Fixture Material: Extruded Aluminum	Height (mm): 32
Extension (in): 2 $\frac{7}{1_{15}}$ Light Distribution: Adjustable / Direct Weight (kg): 2.2 Weight (lbs): 4.8 Screws: A4 stainless steel Diffuser: Clear tempered glass Gasket: Gore-Tex valve to prevent condensation inside the fitting. Fixture Finish: BLK / WHI / GRY / COR / ANT / BRZ Fixture Material: Extruded Aluminum	Height (in): 1 1/4
Light Distribution: Adjustable / Direct Weight (kg): 2.2 Weight (lbs): 4.8 Screws: A4 stainless steel Diffuser: Clear tempered glass Gasket: Gore-Tex valve to prevent condensation inside the fitting. Fixture Finish: BLK / WHI / GRY / COR / ANT / BRZ Fixture Material: Extruded Aluminum	Extension (mm): 55
Weight (kg): 2.2 Weight (lbs): 4.8 Screws: A4 stainless steel Diffuser: Clear tempered glass Gasket: Gore-Tex valve to prevent condensation inside the fitting. Fixture Finish: BLK / WHI / GRY / COR / ANT / BRZ Fixture Material: Extruded Aluminum	Extension (in): 2 $\frac{3}{16}$
Weight (lbs): 4.8 Screws: A4 stainless steel Diffuser: Clear tempered glass Gasket: Gore-Tex valve to prevent condensation inside the fitting. Fixture Finish: BLK / WHI / GRY / COR / ANT / BRZ Fixture Material: Extruded Aluminum	Light Distribution: Adjustable / Direct
Screws: A4 stainless steel Diffuser: Clear tempered glass Gasket: Gore-Tex valve to prevent condensation inside the fitting. Fixture Finish: BLK / WHI / GRY / COR / ANT / BRZ Fixture Material: Extruded Aluminum	Weight (kg): 2.2
Diffuser: Clear tempered glass Gasket: Gore-Tex valve to prevent condensation inside the fitting. Fixture Finish: BLK / WHI / GRY / COR / ANT / BRZ Fixture Material: Extruded Aluminum	Weight (lbs): 4.8
Gasket: Gore-Tex valve to prevent condensation inside the fitting. Fixture Finish: BLK / WHI / GRY / COR / ANT / BRZ Fixture Material: Extruded Aluminum	Screws: A4 stainless steel
Fixture Finish: BLK / WHI / GRY / COR / ANT / BRZ Fixture Material: Extruded Aluminum	Diffuser: Clear tempered glass
Fixture Material: Extruded Aluminum	Gasket: Gore-Tex valve to prevent condensation inside the fitting.
	Fixture Finish: BLK / WHI / GRY / COR / ANT / BRZ
ELECTRICAL	Fixture Material: Extruded Aluminum
	ELECTRICAL

ELECTRICAL
Lamp Type: LED
Total Output Wattage (W): 35
Dimming: Bluetooth technology or DMX
Control Gear: DMX
Driver Included: No
Driver Location: Remote
Driver Type: Constant Current - Universal
Driver Class: Class 2
Input Voltage (V): 120 - 277
Constant Current (MA): 500
LED
Number of LEDs: 24
Color Temperature (°K): RGBW

CRI: >80 CRI Lamp Life (hrs): 60000

Special LEDs offerings: RGBW

OPTICAL

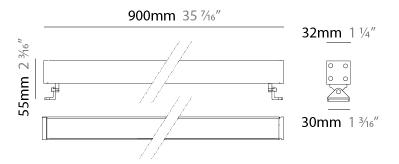
Optic°: 26 / 40 / ELL

RATINGS	AND	CERTIFI	CATIONS

RATINGS AND CERTIFICATIONS
Certified By: Certified for North American Standards
IP rating: IP65
IK Rating: IK07
Bug Rating: B1 U0 G0

PROJECT	
ТҮРЕ	
SPECIFIER	
QUANTITY	
DATE	



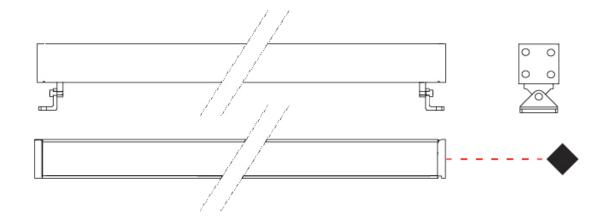






E9W612-

ROJECT	
YPE	
PECIFIER	
QUANTITY	
ATE	







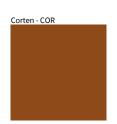
MINI CORNICHE

Fixture Finish













Digital: Not all screens are calibrated the same, and therefore, colors will appear differently between screens. **Physical:** When texture is involved, there will be variations in color, character and tone within a product series and between product families.





MINI CORNICHE

PROJECT
TYPE
SPECIFIER
QUANTITY
DATE

LEGEND

				_	
<u></u>	floor-mounted	¥	pivotable	⊛	special LED (upon request) RGB, RGBW, tunable, gold+, meat+, art+, fashion+
7	wall and ceiling: recessed and surface mounted	S	rotating	0	warm dim / natural dimming LED
\uparrow	ceiling-mounted and wall-mounted	X	illuminate tilted	0	rechargeable battery powered
\rightarrow	wall-mounted	I	color of suspension cable	III.	fixture with natural vivid LED (upon request)
Y	omni-directional light distribution	+	length of suspension cable	CRI	color rendering index
Δ	direct light distribution		reflector degree selection	℃ K	color temperature
X	direct/indirect light distribution	s s	super spot	LM	lumen (luminous flux)
Y	indirect light distribution	*	lens	₩	efficacy (lumens per watt)
	asymmetric light distribution	8	lens pack	UGR	Unified Glare Rating (UGR) range from 5-40
X	aura light distribution	0	shine ring	*	marine grade (AISI 316 stainless steel)
R	round wall or ceiling cut-out	0	integrated shine ring with diffuser	30	walk on
\Box	square wall or ceiling cut-out	Ċ	free individual colors 01-29	②	drive on
4	the supplied jig specifies the cutout dimensions	C	individual colors: 00 (free of charge), 01-25 (extra charge)	DSC	Dark Sky Compliance
d *.*	minimum distance (meters) lamp - object	♦	luminaire part to be colored (F1)	Ġ	Americans with Disabilities Act (less than 4" off the wall located between 27"-84" from floor)
$\hat{\pm}$	recessed depth		luminaire part to be colored (F2)		lamp protected against explosion
<u></u>	ceiling thickness in mm		luminaire part to be colored (F3)		blown glass using traditional methods by master glass blower
1	ceiling thickness selection		luminaire part to be colored (F4)	● ⑨	acoustic material
	dimmable DP (phase), DV (0-10V), DD (dali), DS (step-dim)	•	luminaire part to be colored (F5)		protection class I, protection insulation
	included or excluded LED driver/transformer/ control gear	•	color of 3-circuit adaptor		protection class II, protection insulation
8	separately switchable	\odot	indirect diffuser	. .	ETL Certified to UL and CSA Standards
•	sensor	0	direct diffuser	շ (Մ) սո	UL Certified to UL and CSA Standards
	remote control	0	ball-proof (upon request)	(II)	CSA Certified to UL and CSA Standards
9	available upon request	0	accessory	(Z)	Certified for North American Standards

IP RATING

IP20	protected against ingress of solid bodies greater than 12.5mm (finger)
IP33	protected against ingress of solid bodies greater than 2.5mm protected against sprays of water up to 60 degrees from the vertical (rain)
IP40	protected against ingress of solid bodies greater than 1mm (wire) no protection against the ingress of moisture
IP43	protected against ingress of solid bodies greater than 1mm (wire) protected against sprays of water up to 60 degrees from the vertical (rain)
IP44	protected against ingress of solid bodies greater than 1mm (wire) protected against water splashed from all directions
IP54	protected against limited ingress of dust (wet rooms/covered outdoor areas) protected against water splashed from all directions
IP65	protected against ingress of dust protected against jets of water
IP66	protected against ingress of dust protected against powerful jets of water or heavy seas
IP67	protected against ingress of dust protected against immersion of water between 15cm - 1m for 30 minutes
IP68	protected against ingress of dust protected against immersion of water under pressure for long periods

IK RATING

above the surface)

IK02	above the surface)
IK03	protected against 0.35 joules impact (equivalent to 0.25kg mass dropped from 140mm above the surface)
IK04	protected against 0.5 joules impact (equivalent to 0.25kg mass dropped from 200mm above the surface)
IK05	protected against 0.7 joules impact (equivalent to 0.25kg mass dropped from 280mm above the surface)
IKO6	protected against 1 joules impact (equivalent to 0.25kg mass dropped from 400mm above the surface)
IK07	protected against 2 joules impact (equivalent to 0.5kg mass dropped from 400mm above the surface) $$
IKOB	protected against 5 joules impact (equivalent to 1.7kg mass dropped from 300mm above the surface)
IK09	protected against 10 joules impact (equivalent to 5.0kg mass dropped from 200mm above the surface)

protected against 20 joules impact (equivalent to 5.0kg mass dropped from 400mm above the surface)

protected against 0.14 joules impact (equivalent to 0.25kg mass dropped from 56mm

protected against 0.2 joules impact (equivalent to 0.25kg mass dropped from 80mm